

Space Profile

Type Distribution Facility

RSF 23,800 RSF Rental Rate Negotiable

Availability December 1, 2024

Term Through May 31, 2027

Power 200a/277 - 480 three phase

Built 1989

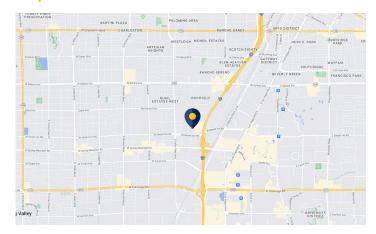
Parking 1.3/1,000 SF Leased

Drive-Ins 2
Dock Doors 2
Ceiling Height 24'

Notes

Desert Inn Commerce Center consists of approximately 6.62 acres with 3 buildings totaling ±134,564 SF of office, warehouse and light industrial space. The buildings are developed as multi-tenant commercial structures surrounded by asphalt paved parking areas. Located just West of the I-15 and the Las Vegas Strip with convenient access to the Desert Inn Super Arterial, there park is considered one of the more centrally located business park in all of Las Vegas.

Map



For More Information

B.1003041.CORP Cresa 9205 W Russel Rd Las Vegas, NV 89148



Chris Crooks Principal 617.592.6783 ccrooks@cresa.com






23,800 RSF






















Chris Crooks Principal 617.592.6783 ccrooks@cresa.com